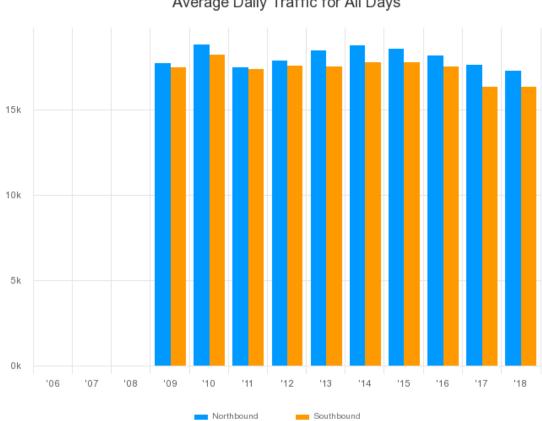
John Moratelli, 'Beaches Link/Western Harbour Tunnel Project – Congestion Impacts and Public Transport Alternatives', November 2018

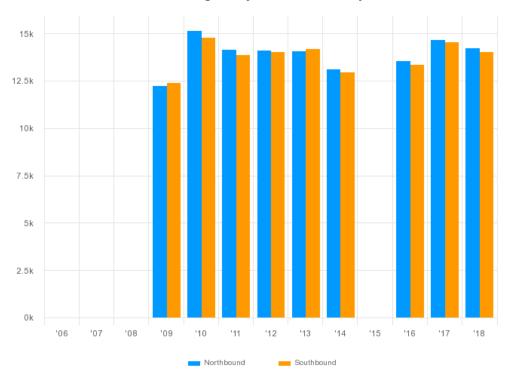
Attachment - Traffic Growth Graphs



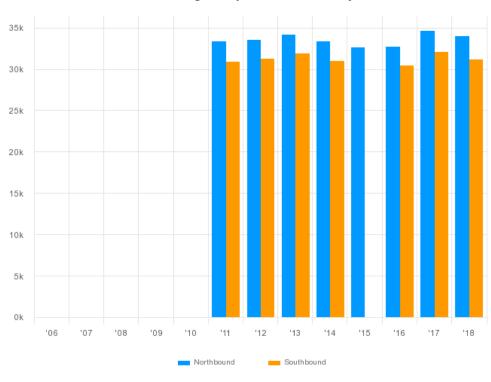
33023 - Eastern Valley Way Average Daily Traffic for All Days

Exported on Sun Nov 18 2018 at 8:38:54. © Roads and Maritime Services 2015.

33026 - Penshurst Street Average Daily Traffic for All Days

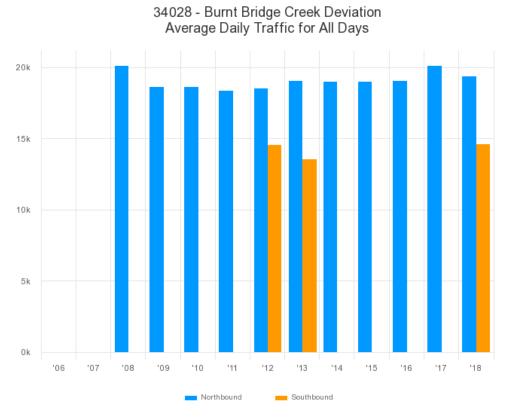


Exported on Sun Nov 18 2018 at 10:26:4. © Roads and Maritime Services 2015.

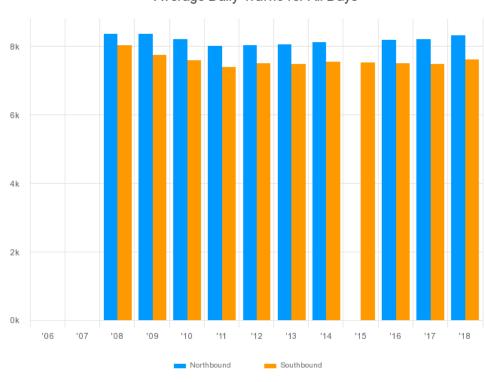


34001 - Spit Road Average Daily Traffic for All Days

Exported on Sat Nov 17 2018 at 18:13:45. © Roads and Maritime Services 2015.

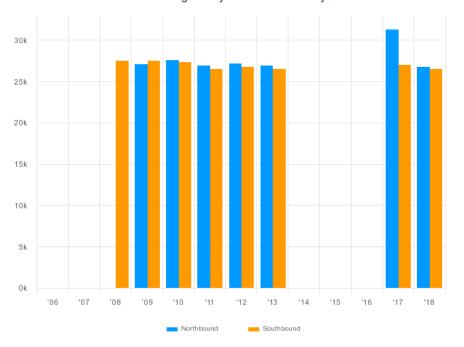


Exported on Sat Nov 17 2018 at 18:11:14. © Roads and Maritime Services 2015.



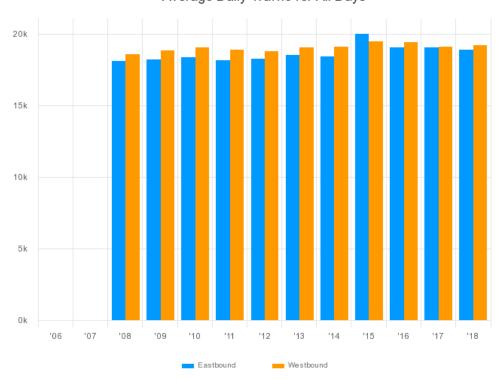
34029 - Wakehurst Parkway Average Daily Traffic for All Days

Exported on Sun Nov 18 2018 at 8:28:51. © Roads and Maritime Services 2015.



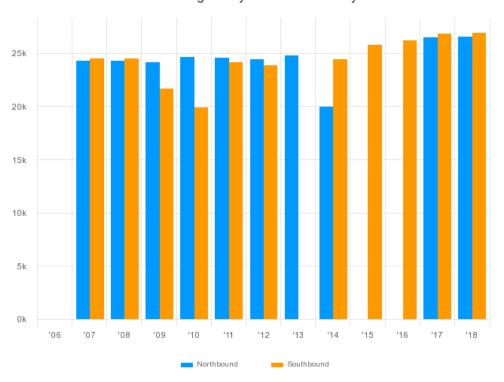
53029 - Mona Vale Road Average Daily Traffic for All Days

Exported on Sat Nov 17 2018 at 18:15:27. © Roads and Maritime Services 2015.



53208 - Boundary Street Average Daily Traffic for All Days

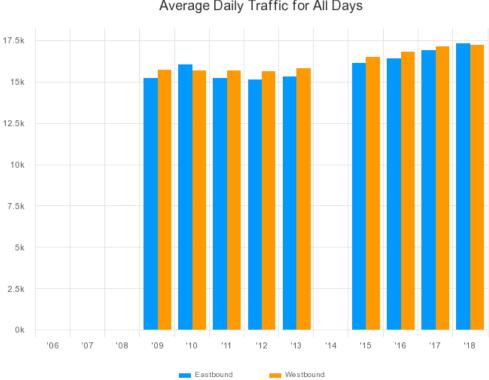
Exported on Sun Nov 18 2018 at 10:28:25. © Roads and Maritime Services 2015.



57011 - Mona Vale Road Average Daily Traffic for All Days

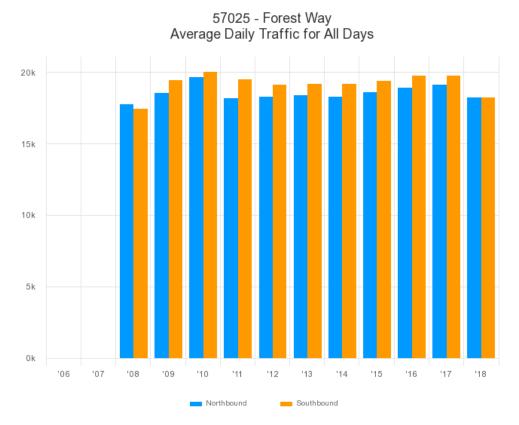
Exported on Sun Nov 18 2018 at 8:26:50. © Roads and Maritime Services 2015.

Mona Vale Road - Ingleside



57024 - Mona Vale Road Average Daily Traffic for All Days

Exported on Sun Nov 18 2018 at 8:36:33. © Roads and Maritime Services 2015.



Exported on Sun Nov 18 2018 at 10:24:59. © Roads and Maritime Services 2015.